

## 12GSH GLOBAL STANDARD HIGH HEAD



Global Pump® Standard High Head pumps are specifically designed to effectively handle a wide range of liquids in applications such as liquid transfer, wash down, fire protection, fracking and jetting where high heads and pressure are required.

Global Pump Standard High Head pumps provide a dependable, highly efficient solution. The model 12GSH is capable of achieving maximum flows of 6,750 gpm (1,533  $\,\mathrm{m}^3/\mathrm{h}$ ) and maximum total head of 340′ (104 m), with solids handling up to 1.5″ (38.1 mm) in diameter.

The standard 12GSH is powered by a water-cooled, 6-cylinder diesel engine. Alternative drives are available, including other diesel engines or electric motor options.

Features the Global Pump Auto Prime automatic priming system.

## **FEATURES**

Global Pump's rugged, heavy duty pumps are engineered specifically for portable application.

Available with a variety of priming systems, including the Global Pump Auto Prime automatic priming system (compressor-fed venturi priming) or a diaphragm priming system.

Dry running mechanical seal.

Pump casings hydrostatically tested to 50 psig (345 kPa) above the peak casing design pressure.

Standard engine control panel provides preset emergency shutdown protection and allows the addition of automatic level control.

## **OPTIONS**

Fuel tanks for extended run times and/or remote location as required.

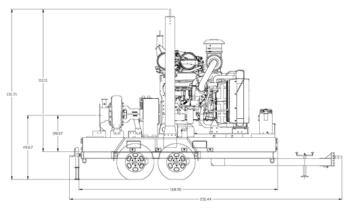
Skid mounted or highway trailer with integral fuel cell/chassis, lights, fenders, tie downs, lifting bail, front and rear jacks.

Optional CD4MCu stainless steel for abrasion and corrosion resistance.

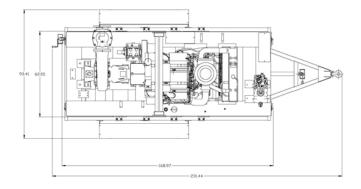
Global Pump SoundGuard sound attenuated enclosure options.

Hose racks, accessory containers and other custom features available as required.

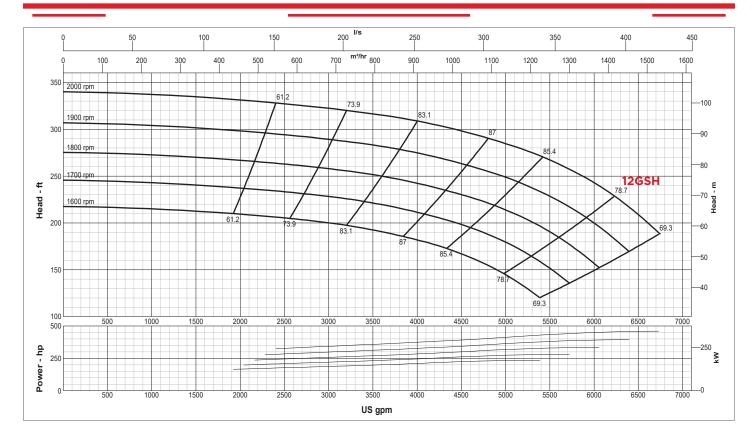
Wide range of suction and discharge fittings including Global Pump's own "QD" Quick Disconnect fittings and accessories.



SPECIFICATIONS	
Connections	12" x 8" (300 mm x 200 mm) ANSI Flanges
Max Pump Speed	2,200 rpm
Max Flow	6,750 gpm (1,533 m <sup>3</sup> /h)
Max Head	340' (104 m)
Max Static Priming Lift	28' (8.5 m)
Temperature Limit	160°F (70°C)
Solids Handling Capability	1.5" (38.1 mm)
Max Casing Pressure	200 psig (1,379 kPa)
Fuel Cell	253 gallons (958 liters)
Dry Weight	13,500 lbs



DUBAD BAATEDIALC	
PUMP MATERIALS	
Casing	Cast Steel (CD4MCu Option)
Impeller	CD4MCu
Bearing Housing	Cast Iron
Bearing Lubrication	Grease
Shaft	Stainless Steel
Seal	Silicon Carbide on Silicon Carbide
Chassis/Fuel Cell	Steel
Non-Return Valve	Nitrile Fitted Cast Iron





## **GLOBAL PUMP**

10162 East Coldwater Road, Davison, MI 48423 Tel - 810.653.4828 Fax - 810.658.0632 1.866.360.PUMP www.globalpump.com