# **GLOBAL PUMP** A MERSINO COMPANY

### 18GST GLOBAL STANDARD TRASH



Global Pump<sup>®</sup> Standard Trash pumps are specifically designed to effectively handle a wide range of liquids from water to sewage and sludge that can contain solids and other material.

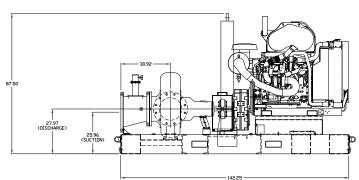
Global Standard Trash pumps provide a dependable, highly efficient solution. The model 18GST is capable of achieving 14,000 gpm (3,180 m<sup>3</sup>/h) and maximum total head of 135' (41 m) while handling solids up to 4.5" (114 mm) in diameter.

The standard 18GST is powered by a water-cooled, 6-cylinder diesel engine. Alternative drives are available, including other diesel enegines or electric motor options.

Features the Global Pump Auto Prime automatic priming system.

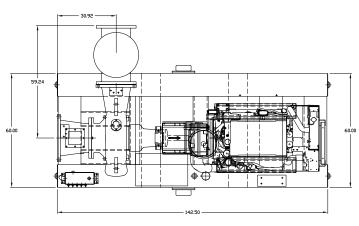
FEATURES	OPTIONS
Global Pump's rugged, heavy duty pumps are engineered specifically for portable application.	Fuel tanks for extended run times and/or remote location as required.
Available with a variety of priming systems, including the Global Pump Auto Prime automatic priming system (compressor-fed venturi priming) or a diaphragm priming system.	Skid mounted or highway trailer with integral fuel cell/chassis, lights, fenders, tie downs, lifting bail, front and rear jacks.
Dry running mechanical seal.	Optional CD4MCu stainless steel for abrasion and corrosion resistance.
Pump casings hydrostatically tested to 50 psig (345 kPa) above the peak casing design pressure.	Global Pump SoundGuard sound attenuated enclosure options.
Standard engine control panel provides preset emergency shutdown protection and allows the addition of automatic level control.	Hose racks, accessory containers and other custom features available as required.
	Wide range of suction and discharge fittings including Global Pump's own "QD" Quick Disconnect fittings and accessories.

#### 18GST GLOBAL STANDARD TRASH

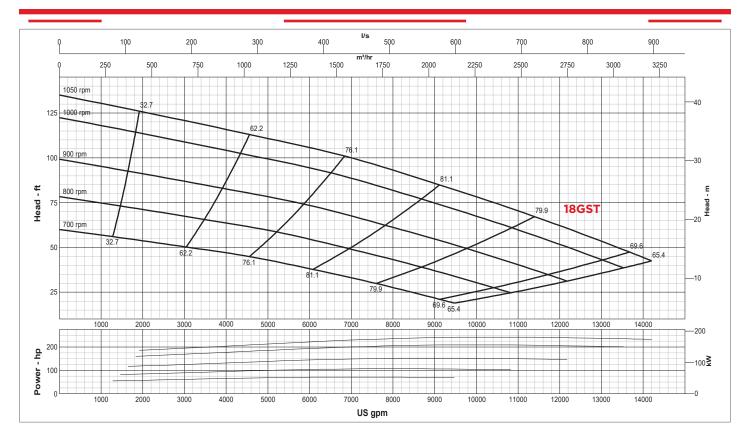


#### SPECIFICATIONS Connections

Connections	18" x 14' (450 mm x 350 mm) ANSI Flanges
Max Pump Speed	1,050 rpm
Max Flow	14,000 gpm (3,180 m <sup>3</sup> /h)
Max Head	135' (41.1 m)
Max Static Priming Lift	28' (8.5 m)
Temperature Limit	160°F (70°C)
Solids Handling Capability	4.5" (114 mm)
Max Casing Pressure	125 psig (862 kPa)
Fuel Cell	260 gallons (984 liters)
Dry Weight	10,400 lbs



PUMP MATERIALS	
Casing	Cast Iron (CD4MCu Option)
Impeller	Cast Iron (CD4MCu Option)
Bearing Housing	Cast Iron
Bearing Lubrication	Grease
Shaft/Shaft Sleeve	Steel/FNC Treated Steel
Seal	Silicon Carbide on Silicon Carbide
Chassis/Fuel Cell	Steel
Non-Return Valve	Nitrile Fitted Cast Iron



## **GLOBAL PUMP**

GLOBAL PUMP 10162 East Coldwater Road, Davison, MI 48423 Tel - 810.653.4828 Fax - 810.658.0632 1.866.360.PUMP www.globalpump.com

© 2023 Global Pump