SGLOBAL PUMP A MERSINO COMPANY SGHH GLOBAL HIGH PERFORMANCE HIGH HEAD



Global Pump[®] High Performance High Head pumps are specifically designed to effectively handle a wide range of liquids in applications such as liquid transfer, wash down, fire protection, fracking and jetting where high heads and pressure are required.

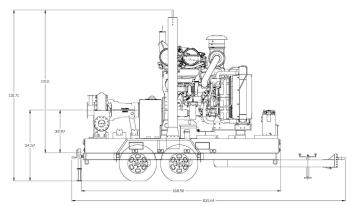
Global Pump High Performance High Head pumps provide a dependable, highly efficient solution. The model 8GHH is capable of achieving maximum flows of 2,665 gpm (605 m³/h) and maximum total head of 745' (227 m), with solids handling up to 1.375" (34.9 mm) in diameter.

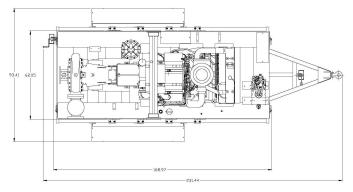
The standard 8GHH is powered by a water-cooled, 6-cylinder diesel engine. Alternative drives are available, including other diesel engines or electric motor options.

Features the Global Pump Auto Prime automatic priming system.

FEATURES	OPTIONS
Global Pump's rugged, heavy duty pumps are engineered specifically for portable application.	Fuel tanks for extended run times and/or remote location as required.
Available with a variety of priming systems, including the Global Pump Auto Prime automatic priming system (compressor-fed venturi priming) or a diaphragm priming system.	Skid mounted or highway trailer with integral fuel cell/chassis, lights, fenders, tie downs, lifting bail, front and rear jacks.
Dry running mechanical seal.	Optional CD4MCu stainless steel for abrasion and corrosion resistance.
Pump casings hydrostatically tested to 50 psig (345 kPa) above the peak casing design pressure.	Global Pump SoundGuard sound attenuated enclosure options.
Standard engine control panel provides preset emergency shutdown protection and allows the addition of automatic level control.	Hose racks, accessory containers and other custom features available as required.
	Wide range of suction and discharge fittings including Global Pump's own "QD" Quick Disconnect fittings and accessories.

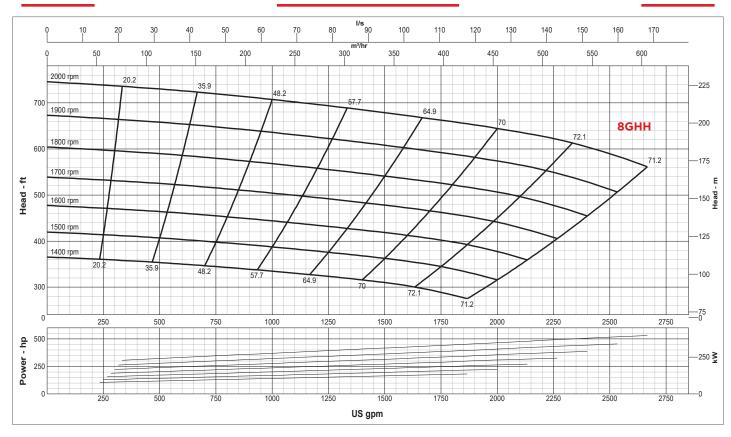
8GHH GLOBAL HIGH PERFORMANCE HIGH HEAD





Connections	8″ x 6″ (200 mm x 150 mm) ANSI Flanges
Max Pump Speed	2,000 rpm
Max Flow	2,665 gpm (605 m ³ /h)
Max Head	745' (227 m)
Max Static Priming Lift	28' (8.5 m)
Temperature Limit	160°F (70°C)
Solids Handling Capability	1.375" (34.9 mm)
Max Casing Pressure	300 psig (2,068 kPa)
Fuel Cell	253 gallons (958 liters)
Dry Weight	11,300 lbs
PUMP MATERIALS	
Casing	Cast Steel (CD4MCu Option)
Impeller	CD4MCu
Bearing Housing	Cast Iron
Bearing Lubrication	Grease
Shaft	Stainless Steel
Shaft Sleeves	FNC Treated Steel
Seal	Silicon Carbide on Silicon Carbide
Chassis/Fuel Cell	Steel
Non-Return Valve	Steel

SPECIFICATIONS



GLOBAL PUMP

GLOBAL PUMP 10162 East Coldwater Road, Davison, MI 48423 Tel - 810.653.4828 Fax - 810.658.0632 1.866.360.PUMP www.globalpump.com

© 2023 Global Pump